RC107, RC108, RC109, RC110

Regal[™] **Reading/Writing Center**



Assembly Guide RC107_2014_D

Check out our other products online at **www.copernicused.com**

For assistance, please contact us:

1-800-267-8494

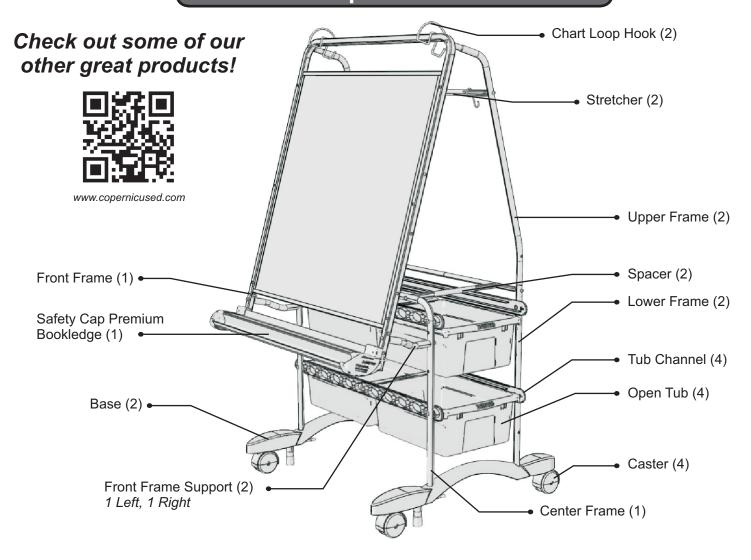
Email info@copernicused.com

Have your packing slip ready for reference

WARNING

- This product is meant to be assembled by an adult.
- In its unassembled state, small parts present a hazard.
- To be used under direct supervision of an adult.

Don't forget to check out our tips for your whiteboard at: **www.copernicused.com**







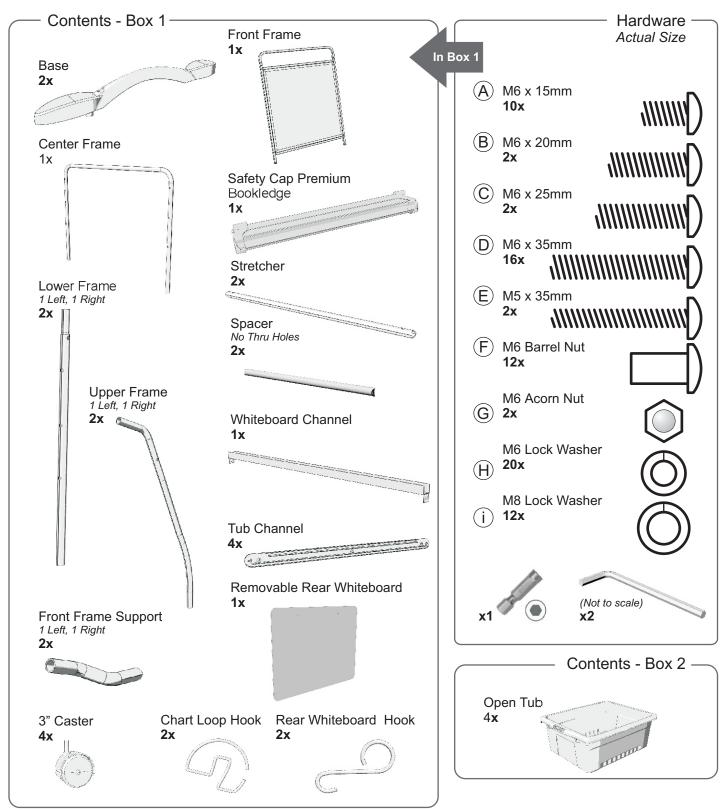
Validate Your Warranty On-Line

To validate your warranty submit the ON-LINE form at www.copernicused.com



Regal[™] **Reading/Writing Center** - Parts

Before beginning, you should have:







Tips for Assembly - Using this Manual



Watch for These Helpful Symbols

 This symbol denotes a 2 Person Task. For safety, please ensure that there are two people working on steps displaying this symbol



• Watch for this symbol throughout the Assembly Instructions. Wherever you see it, pay close attention. The symbol denotes a step needing extra attention to ensure it is done correctly.



The Star symbol highlights an advisory note

Before You Begin



- Layout and identify all of the included parts
- The hardware has been packed according to size, separate them based on those sizes
- Read the assembly instructions over once to familiarize yourself with them
- Please note that in its unassembled state, this product contains parts that can be a hazard to small children; it should be assembled by an adult.



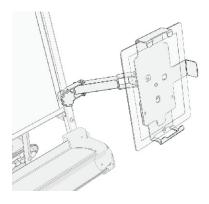
As You Assemble the Unit

- Follow the steps in sequence
- Before beginning each step, find the part(s) that you need for that step.
- Pay attention to the labeling on the parts, they are there to help direct you at certain stages
- The title of each step states what you will be doing. Review the text and the pictures as you build the unit.

After Assembly; Before Use

- Remove the plastic film from the Whiteboard before writing on it
- Clean the Whiteboard surface well with soapy water and then rinse clean

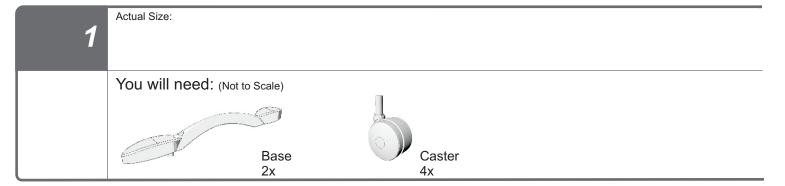
Suggested Products



iPad® Mount

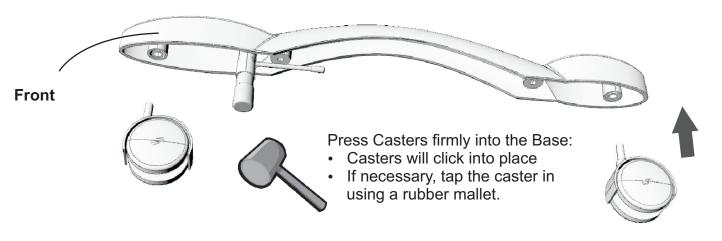
Securely attach your iPad® to this easel for group learning activities, to give students the opportunity to share their work with classmates, create guided reading centers, story board presentations, literacy activities, allow students to record themselves and even for creating class podcasts.

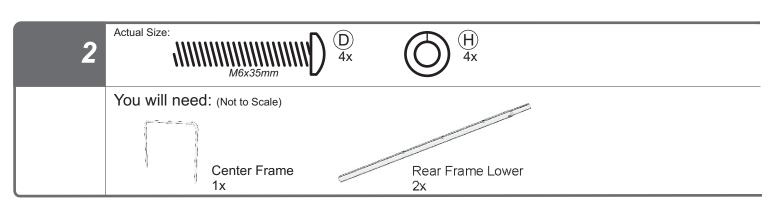
Works with new RC105, 106, 107 models. Included with RC108, 109, 110 models. <u>For more information visit: www.copernicused.com or call 1-800-267-8494.</u>



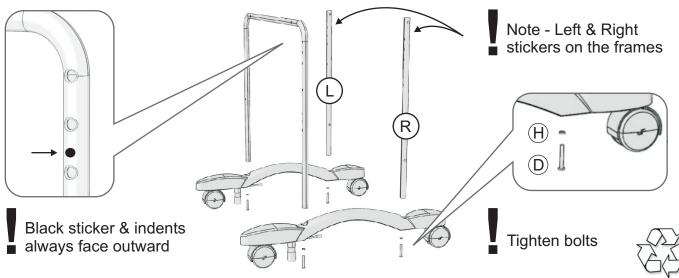
Install Casters

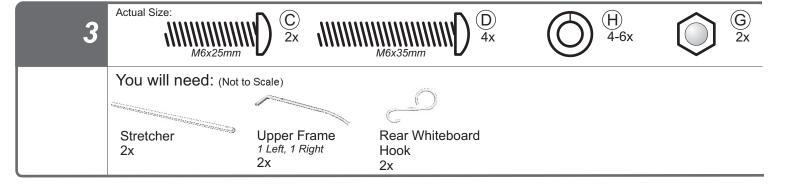
You should begin the installation with the brakes in the UP Position



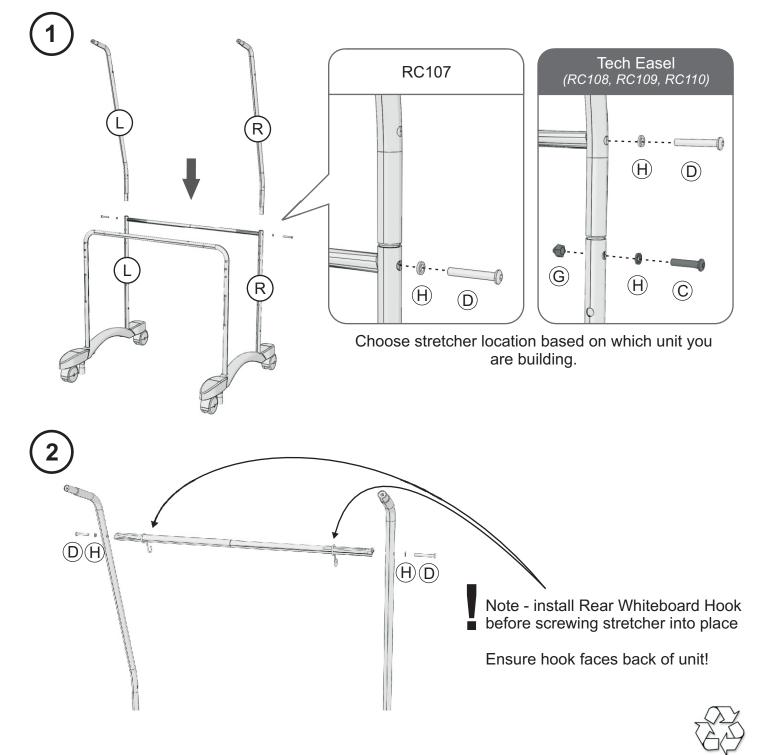


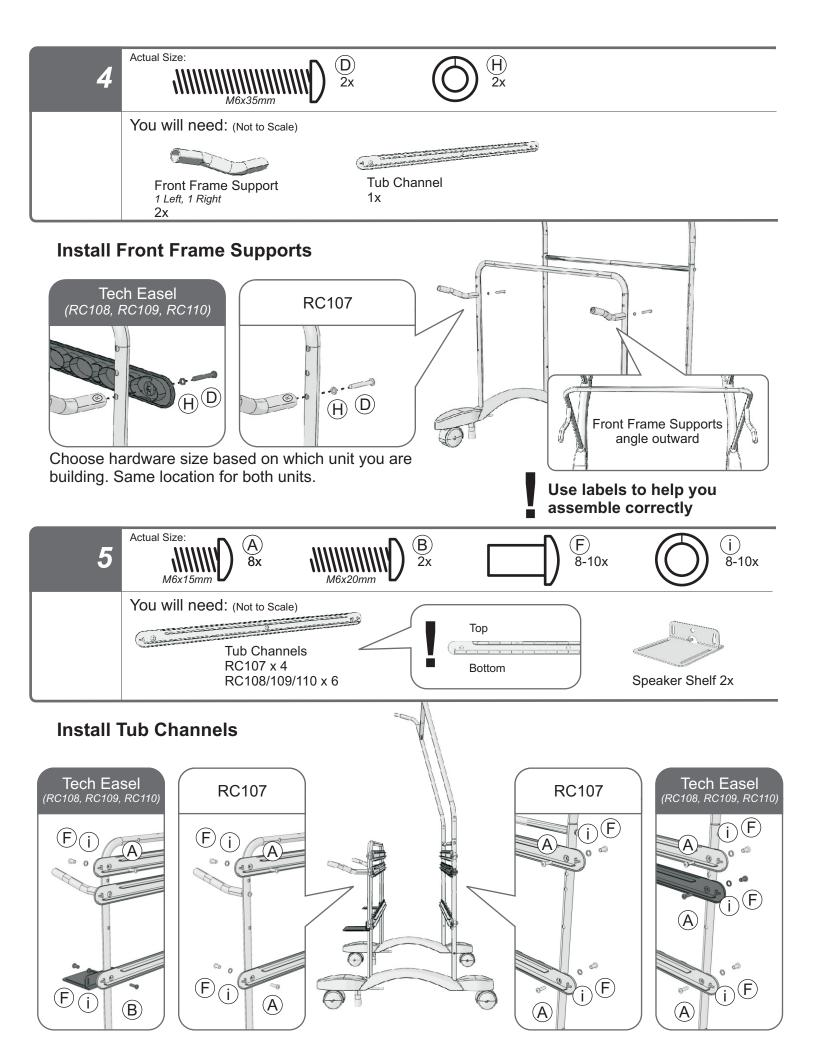
Install Center Frame & Rear Frame Lower

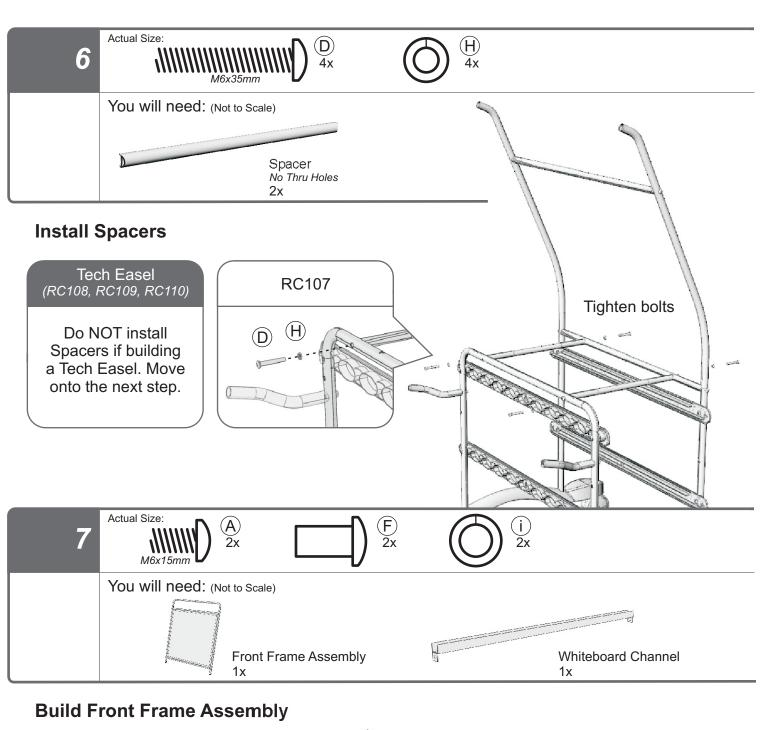


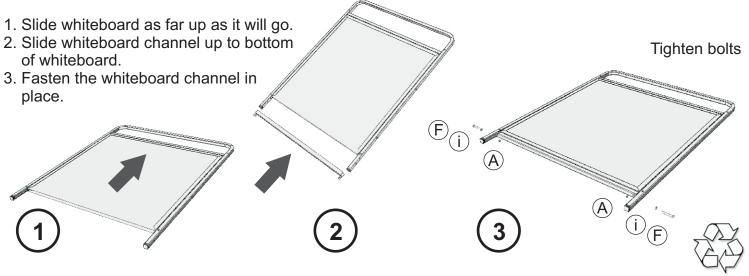


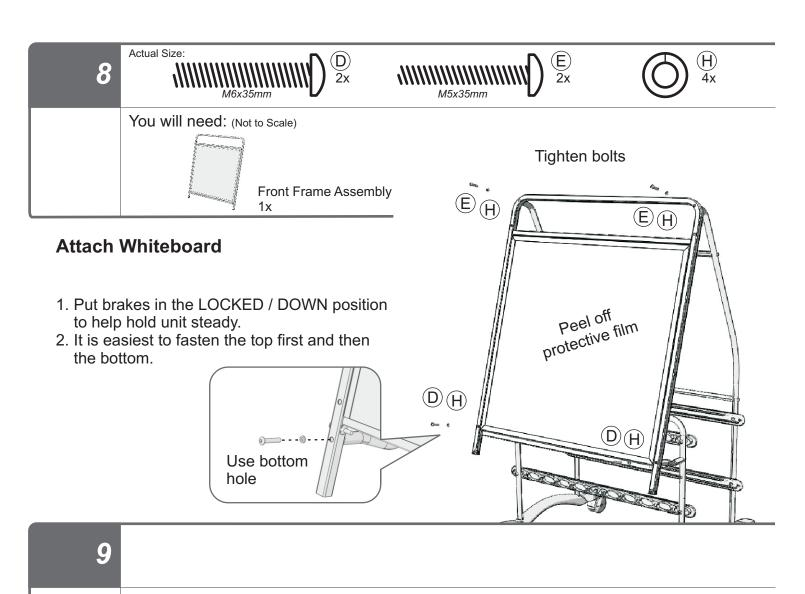
Build Rear Frame

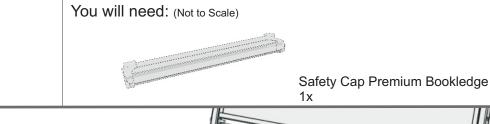


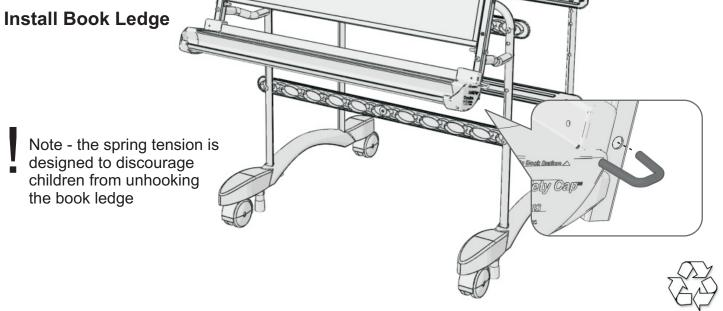










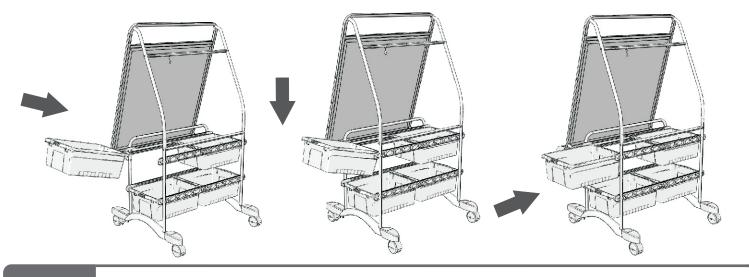


You will need: (Not to Scale)



Open Tub 4x

Place Tubs into Unit



11

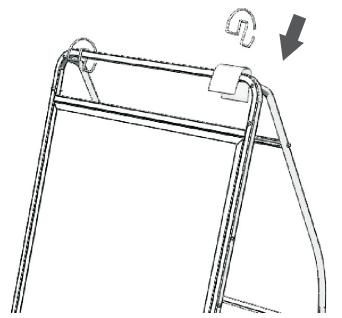
You will need: (Not to Scale)



Chart Paper Hooks

Attach Chart Paper Hooks

Place an empty hardware bag over the frame to avoid scratching the paint.





Premium Tub Pack Upgrade - Assembly Guide

Hardware:



Check out our other products online at www.copernicused.com

For assistance, please contact us:

1-800-267-8494

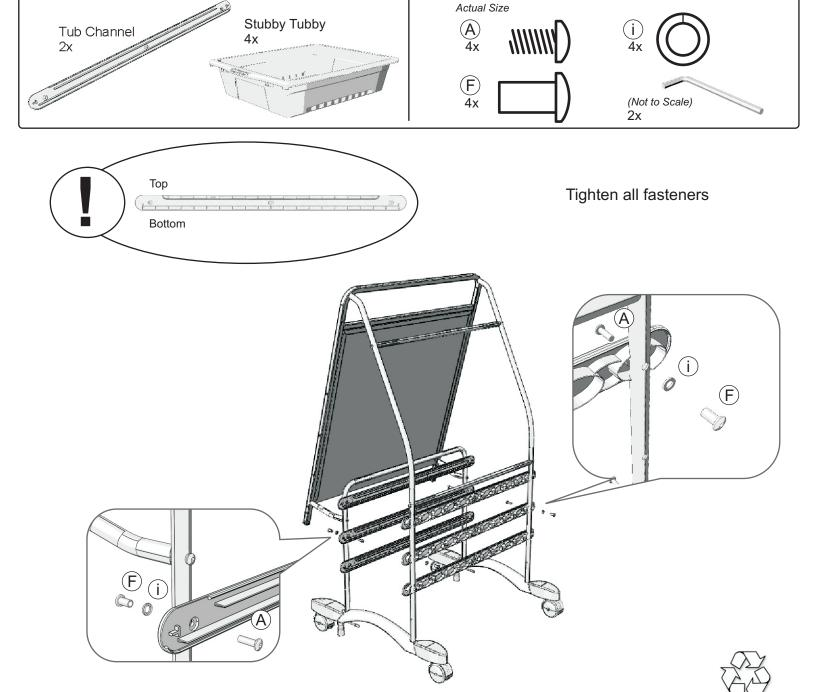
Email info@copernicused.com

Have your packing slip ready for reference

WARNING

You Will Need:

- This product is meant to be assembled by an adult.
- In its unassembled state, small parts present a hazard.
- · To be used under direct supervision of an adult.



RC107, RC108, RC109, RC110

Regal[™] **Reading/Writing Center**



Assembly Guide RC107_2014_D

Check out our other products online at **www.copernicused.com**

For assistance, please contact us:

1-800-267-8494

Email info@copernicused.com

Have your packing slip ready for reference

Dear Educator,

Thank you for purchasing one of our products.

I hope the assembly of your **Regal**[™] **Reading and Writing Center** went well.

If you have any questions, or concerns, or ideas for how we can improve, please call us at 1-800-267-8494, where someone will be happy to help.

Enjoy using your new product, and happy teaching,

Jim Phillips President



Quality schools are the result of quality teachers going above and beyond the call of duty.

VICKI CARUANA

In everyone's life at some time our inner fire goes out. It is then burst into flame by an encounter with another human being. We should all be thankful for those people who rekindle the inner spirit.

ALBERT SCHWEITZER

My idea of education is to unsettle the minds of the young and inflame their intellects.

> ROBERT MAYNARD HUTCHINS

Nothing has a better effect upon children than praise.

SIR PHILLIP SIDNEY

